## Studio II™ Rectangular Spa Bath (Symmetrical)

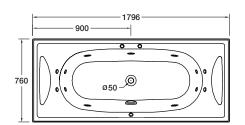
The Studio Rectangular Spa with 13 adjustable body massage jets, is extra deep, with dual contoured lumbar support and contoured arm rests. It has a central waste location and removable pillows to allow for relaxed bathing from either end.

Colour/Finish Material	White Duracryl® Acrylic
 Fittings	Chrome jets Chrome suction cover
Controls Pump Number of Jets	Electronic switch. Manual airflow control Hot 13 adjustable jets: 8 back jets and 5 body jets
 Upstand	12.5mm upstand for watertightness
Included Components	Steel support frame with adjustable feet Bodyguard® safety valve Studio Pillow (Charcoal) x 2

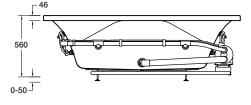
Size	External Dimensions (mm)			Internal Dimensions (mm)			Volume (L)
	Length	Width	Depth	Max Bathing Depth	Sitting Width (at hip height)	Base Length	Full Capacity
1800 x 760mm	1796	760	560 min	510	450	1200	400

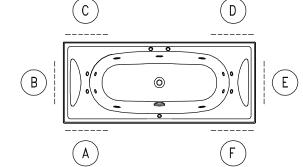
Product	Chrome jets
1800 x 760mm Pump Access ABC	1062A-ABCP5-0
1850 x 950mm Pump Access DEF	1062A-DEFP5-0





Front View





Pump Access Positions

Side View



All measurements shown are in millimetres. Sizes are approximate. 1183747-A04-D Aug 2021



New Zealand

133 Diana Drive, Glenfield, Auckland, New Zealand PO Box 100-146 NSMC, Auckland, 0745 Ph: 0800 100 382 Fax: 0800 66 44 88 www.englefield.co.nz