

Trusted in New Zealand Since 1982

INSTALLATION GUIDE

ENGLEFIELD TOILET SEAT


QUICK RELEASE QUIET CLOSE WITH METAL HINGE

Related Products: 98218A Milano, 98219A Tuscano


Thank you for choosing Englefield. We appreciate your commitment to Englefield quality. Please take a few minutes to review this guide before you start installation. If you encounter any installation or performance problems, please don't hesitate to contact us. All information in this manual is based upon the latest

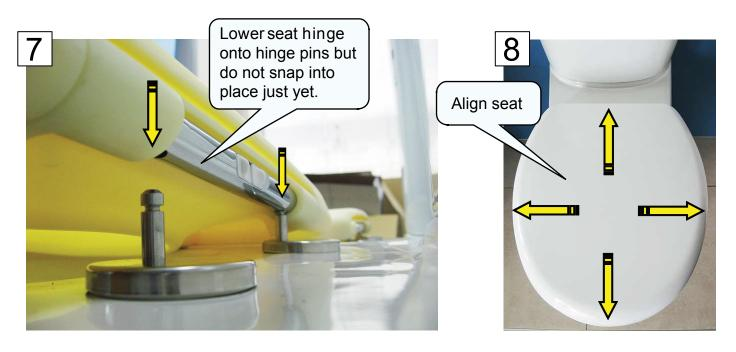
product information available at the time of publication. We constantly strive to improve the quality of our products. We reserve the right to make changes in product characteristics, packaging or availability at any time without notice. Thanks again for choosing Englefield.


INSTALLATION




INSTALLATION








INSTALLATION






USER INFORMATION

REMOVING THE SEAT

To remove the seat unlock it by squeezing the levers together. The seat should now slide up off of the hinge pins.



SOFT CLOSE OPERATION

To softly close the seat start to lower the seat then release. It will softly close by itself.

